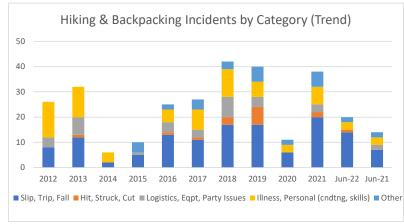
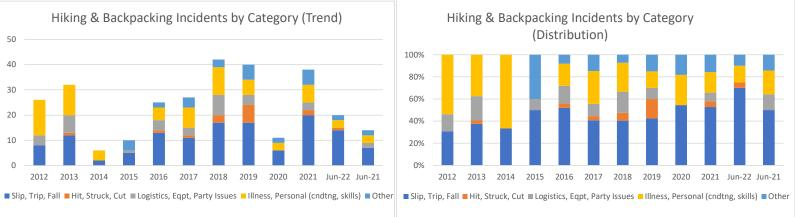
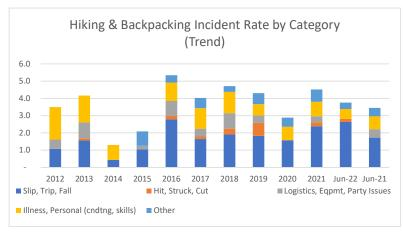
	2012	2013	2014	2015	2016	2017	2018	2019	2020	2021	Jun-22	Jun-21
Slip, Trip, Fall	8	12	2	5	13	11	17	17	6	20	14	7
Hit, Struck, Cut		1			1	1	3	7		2	1	0
Logistics, Eqpt, Party Issues	4	7		1	4	3	8	4		3		2
Illness, Personal (cndtng, skills)	14	12	4		5	8	11	6	3	7	3	3
Other				4	2	4	3	6	2	6	2	2
Total	26	32	6	10	25	27	42	40	11	38	20	14
Slip, Trip, Fall %	31%	38%	33%	50%	52%	41%	40%	43%	55%	53%	70%	50%
Hit, Struck, Cut %	0%	3%	0%	0%	4%	4%	7%	18%	0%	5%	5%	0%
Logistics, Equipment, Party Issues %	15%	22%	0%	10%	16%	11%	19%	10%	0%	8%	0%	14%
Illness, Personal (condition, skills) %	54%	38%	67%	0%	20%	30%	26%	15%	27%	18%	15%	21%

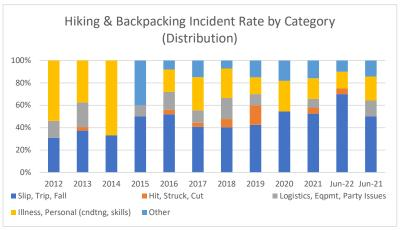




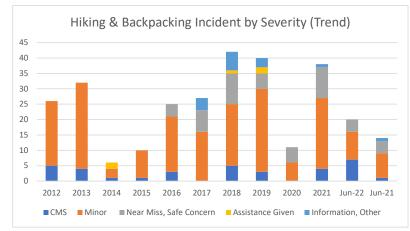
Through June 2	20)22
----------------	----	-----

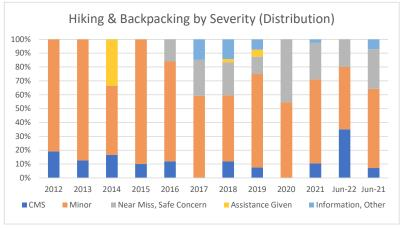
	2012	2013	2014	2015	2016	2017	2018	2019	2020	2021	Jun-22	Jun-21
Slip, Trip, Fall	1.1	1.6	0.4	1.0	2.8	1.6	1.9	1.8	1.6	2.4	2.6	1.7
Hit, Struck, Cut	-	0.1	-	-	0.2	0.1	0.3	0.8	-	0.2	0.2	-
Logistics, Eqpmt, Party Issues	0.5	0.9	-	0.2	0.9	0.4	0.9	0.4	-	0.4	-	0.5
Illness, Personal (cndtng, skills)	1.9	1.6	0.9	-	1.1	1.2	1.2	0.6	0.8	0.8	0.6	0.7
Other	-	-	-	0.8	0.4	0.6	0.3	0.6	0.5	0.7	0.4	0.5
Total	3.5	4.2	1.3	2.1	5.3	4.0	4.7	4.3	2.9	4.5	3.8	3.5
Slip, Trip, Fall	31%	38%	33%	50%	52%	41%	40%	43%	55%	53%	70%	50%
Hit, Struck, Cut	0%	3%	0%	0%	4%	4%	7%	18%	0%	5%	5%	0%
Logistics, Eqpmt, Party Issues	15%	22%	0%	10%	16%	11%	19%	10%	0%	8%	0%	14%
Illness, Personal (cndtng, skills)	54%	38%	67%	0%	20%	30%	26%	15%	27%	18%	15%	21%
Other	0%	0%	0%	40%	8%	15%	7%	15%	18%	16%	10%	14%





	2012	2013	2014	2015	2016	2017	2018	2019	2020	2021	Jun-22	Jun-21
CMS	5	4	1	1	3	0	5	3	0	4	7	1
Minor	21	28	3	9	18	16	20	27	6	23	9	8
Near Miss, Safe Concern	0	0	0	0	4	7	10	5	5	10	4	4
Assistance Given	0	0	2	0	0	0	1	2	0	0	0	0
Information, Other	0	0	0	0	0	4	6	3	0	1	0	1
Total	26	32	6	10	25	27	42	40	11	38	20	14
CMS %	19%	13%	17%	10%	12%	0%	12%	8%	0%	11%	35%	7%
Minor %	81%	88%	50%	90%	72%	59%	48%	68%	55%	61%	45%	57%
Near Miss, Safe Concern %	0%	0%	0%	0%	16%	26%	24%	13%	45%	26%	20%	29%
Assistance Given %	0%	0%	33%	0%	0%	0%	2%	5%	0%	0%	0%	0%
Information, Other %	0%	0%	0%	0%	0%	15%	14%	8%	0%	3%	0%	7%





	2012	2013	2014	2015	2016	2017	2018	2019	2020	2021	Jun-22	Jun-21
CMS	0.7	0.5	0.2	0.2	0.6	-	0.6	0.3	-	0.5	1.3	0.2
Minor	2.8	3.6	0.6	1.9	3.8	2.4	2.2	2.9	1.6	2.7	1.7	2.0
Near Miss, Safe Concern	-	-	-	-	0.9	1.0	1.1	0.5	1.3	1.2	0.8	1.0
Assistance Given	-	-	0.4	-	-	-	0.1	0.2	-	-	-	-
Information, Other	-	-	-	-	-	0.6	0.7	0.3	-		-	0.2
Total	3.5	4.2	1.3	2.1	5.3	4.0	4.7	4.3	2.9	4.5	3.8	3.5
CMS	19%	13%	17%	10%	12%	0%	12%	8%	0%	11%	35%	7%
Minor	81%	88%	50%	90%	72%	59%	48%	68%	55%	61%	45%	57%
Near Miss, Safe Concern	0%	0%	0%	0%	16%	26%	24%	13%	45%	26%	20%	29%
Assistance Given	0%	0%	33%	0%	0%	0%	2%	5%	0%	0%	0%	0%
Information, Other	0%	0%	0%	0%	0%	15%	14%	8%	0%	0%	0%	7%

